



UNICUS4I

Cloud Server User Interface

BAUER Compressors

01/11/2018 - v6.1



INDEX

Unicus4i Cloud Server User Interface	. 3
Cloud Server User Interface Terms	. 3
Login to Cloud Server User Interface	. 3
Menu: Home	. 4
L. Menu: Bulk Data / Import Bulk Users	. 5
Menu: Reports	. 6
1. Menu: Reports / Personnel	. 6
2. Menu: Reports / SCBA Bottle Inventory	. 6
B. Menu: Reports / Filling Activities	. 7
4. Menu: Reports / Inventory Warnings	. 7
	. 8
1. Menu: Stats / Daily Stats	. 8
B. Menu: Stats / Monthly Stats	. 9
	1. Menu: Reports / Personnel 2. Menu: Reports / SCBA Bottle Inventory 3. Menu: Reports / Filling Activities 4. Menu: Reports / Inventory Warnings Menu: Stats 1. Menu: Stats / Daily Stats 2. Menu: Stats / Weekly Stats 3. Menu: Stats / Monthly Stats



1. Unicus4i Cloud Server User Interface

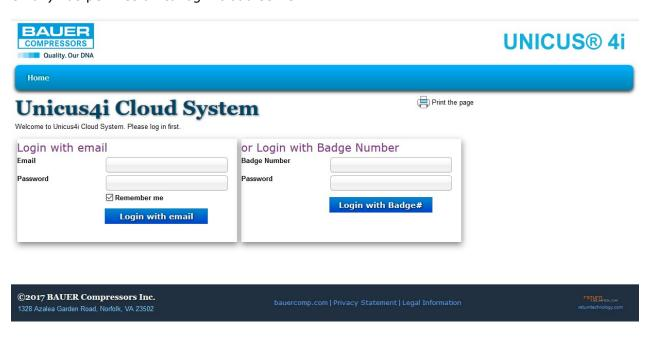
The web address of Unicus4i Cloud Server is unicus4i.com.

1.1. Cloud Server User Interface Terms

Client	: Each Unicus4i (or compatible system) must be owned by a client. Each client (end user) can have unlimited number of Unicus4Is(Sales Order IDs). Each client must have unique ClientID, Client Name, Client Owner (or Responsible Person), an email and a password (Password will set by BAUER).
Machine	: Each Unicus4i system has an unique machineID. MachineID is the same as Sales Order ID number.
Users	: (Permission type) User(s) (or Personnel) mean a person who has a user or an admin permission for Unicus4i Panel PC.
Admins	: (Permission type) Admin(s) mean, a person who has an admin permission for Unicus4i Panel PC.

2. Login to Cloud Server User Interface

Panel PC admin users (login with badge number) and registered machine owners (login with email) has permission to login cloud server.



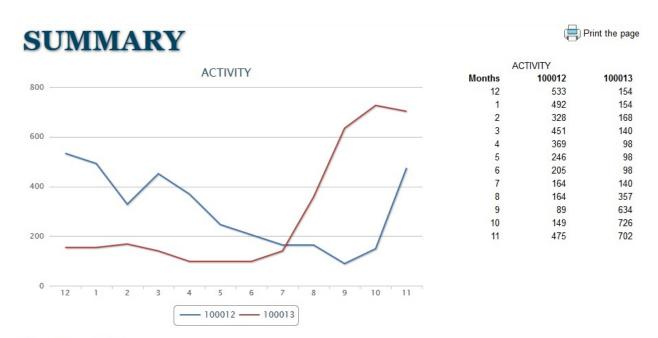


3. Cloud Server User Interface Menu

Cloud Server User Interface has a main menu and several sub-menus.

3.1. Menu: Home

Home menu displays summary of a client. Client could track each Unicus4i's total counters, warnings and last filling activities.



Machine List

(100011)	(100012)	(100013)
Service Expire Date: 11/18/2017	Count of connection: 2802	Count of connection: 4
	Count of administrators: 1	Count of administrators: 0
	Count of users: 5506 [Add more]	Count of users: 1316 [Add more]
	Count of Cylnders: 1200 [Add more]	Count of Cylnders: 1202 [Add more]
	Count of SCBA filling: 6331	Count of SCBA filling: 4367
	Launch Date: 5/2/2017	Launch Date: 12/16/2011
	Service Expire Date: 10/24/2018	Service Expire Date: 10/24/2018

Inventory Warnings

101303 Inventory# 101304 Inventory# 101305 Inventory#	101303 E1003 Inventory# Serial# 101304 E1004 Inventory# Serial# 101305 E1005 Inventory# Serial#	101303 E1003 4/13 Inventory# Serial# Hydro 101304 E1004 4/13 Inventory# Serial# Hydro 101305 E1005 4/13 Inventory# Serial# Hydro	Inventory# Serial# Hydro Lifespan 4/13 4/23

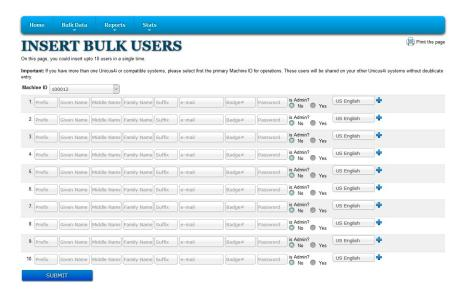


3.2. Menu: Bulk Data

Bulk Data menu allows insertion of bulk SCBA inventories and users(1).

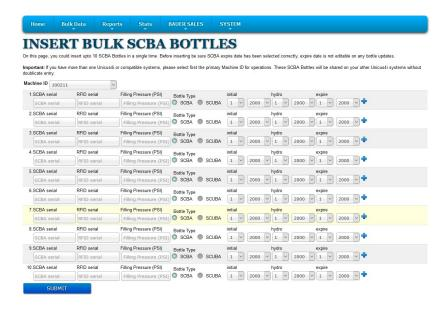
3.2.1. Menu: Bulk Data / Import Bulk Users

Import bulk users page allows 25(1) user insertion to Panel PC.



3.2.2. Menu: Bulk Data / Import Bulk SCBA Bottle Inventory

Import bulk SCBA Bottles page allows 25(1) user insertion to Panel PC.



(1) The maximum count of bulk data insertion per page could be set by Cloud System Administrators. The default number for maximum data insertion per page as a default is 25 (as of 1/1/2018).



3.3. Menu: Reports

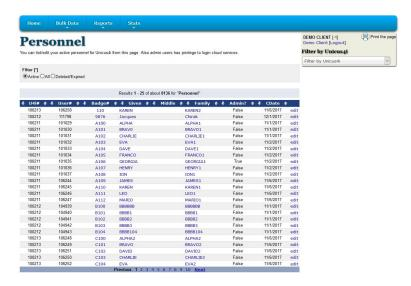
Report Menu allows listing of users, SCBA inventories and filling histories. Report menu has dinamic filters, some filters located on the top of the list, some of them located on the right bar.

All header columns have sorting capability of "ORDER BY" and "ORDER BY DESC" SQL commands.

Meanwhile all reports has printer friendly and mobile friendly versions.

3.3.1. Menu: Reports / Personnel

Reports/Personnel menu lists active (or all) users of a client. Reports/Personnel menu has two filters. First filter is on the top section, which allows to list active/all/deleted users. The second filter is machine filter on the right side of the page, which allows user to select specific Unicus4i.



3.3.2. Menu: Reports / SCBA Bottle Inventory

Reports/SCBA Bottle Inventory menu lists active (or all) Bottle (active/all/expired) inventories of a client.

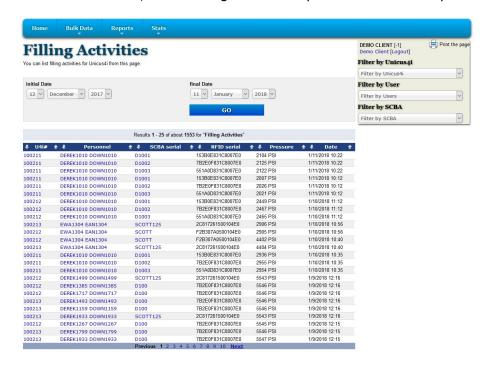




3.3.3. Menu: Reports / Filling Activities

Reports/Filling Activities menu lists all known SCBAs filling activities. Reports/Filling Activities menu has several filters.

- Date range filter, filters filling data between selected date period.
- Machine filter, filters filling activities by selected Unicus4i only.
- User filter, filters filling activities by selected user only.
- SCBA filter, filters filling activities by selected SCBA only.

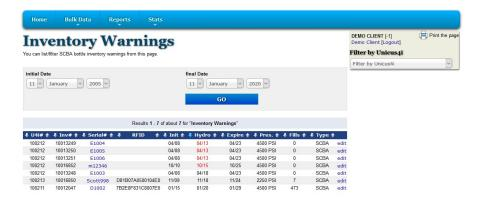


3.3.4. Menu: Reports / Inventory Warnings

Reports/Inventory Warnings menu lists SCBA bottles on selected date range by lifespan and/or hydro renewal date.

Reports/Inventory Warnings has following two filters

- Date range filter, filters bottle inventory warnings between selected date period.
- Machine filter, filters bottle inventory warnings by selected Unicus4i only.





3.4. Menu: Stats

Stats menu, display filling charts to track performance. Stats menu has several filters.

- Graph type, goups all data by daily, weekly or monthly.
- Date range filter, filters filling data between selected date period.
- Machine filter, filters filling activities by selected Unicus4i only.
- User filter, filters filling activities by selected user only.
- SCBA filter, filters filling activities by selected SCBA only.

Meanwhile all stats has printer friendly and mobile friendly versions.

3.4.1. Menu: Stats / Daily Stats

Stats/Daily stats serves all filling data daily by selected filters.



3.4.2. Menu: Stats / Weekly Stats

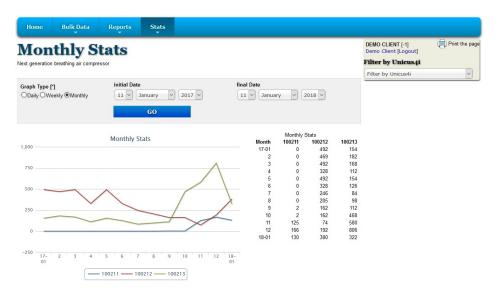
Stats/Weekly stats serves all filling data weekly by selected filters.





3.4.3. Menu: Stats / Monthly Stats

Stats/Monthly stats serves all filling data monthly by selected filters.



3.4.4. Menu: Stats / Custom Stats

Stats/Custom stats allows customize all graphs since first filling day of Unicus4i owned by client.